



A New generation of hygiene monitoring

LuciPac A3



Importør: Impex Produkter AS Verkseier Furulunds vei 15

0668 OSLO Tel. 22 32 77 20

Fax 22 32 77 25

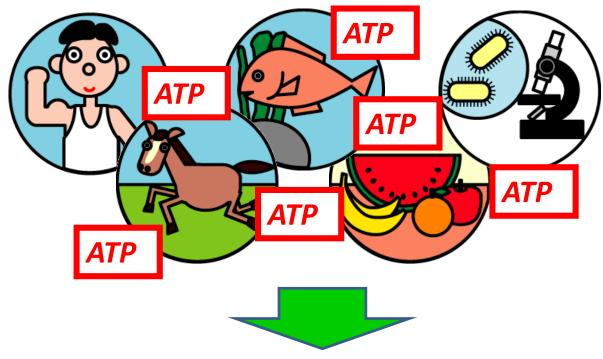
info@impex.no

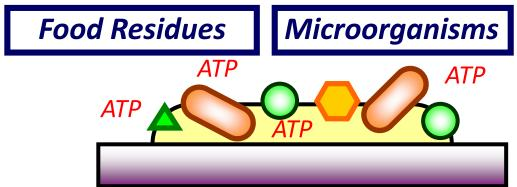
www.impex.no

What's ATP (Adenosine TriPhosphate)?



ATP is the universal energy molecule found in all living things.





ATP is an indicator of uncleanness and cleaning efficacy.



- Invisible uncleanness can be quantified in "Anytime", "Anywhere" and by "Anyone" in 30 sec.
 - Uncleanness record management
 - Enhancing employee's awareness of hygiene
- Risk for both food poisoning and allergen contamination can be checked at the same time.









ATP Hygiene Monitoring



ATP: Adenosine triphosphate

- ✓ ATP is a molecule found in all living cells and serves as an indicator of overall surface hygiene and cleaning efficacy
- ✓ ATP is easily converted into ADP and/or AMP by biological metabolism or by decomposition at high temperature and pH

Decomposition of ATP derivatives

Why A3 assay (ATP+ADP+AMP)?

A3 detects ATP+ADP+AMP offering higher sensitivity to find microorganisms and biofilms that others miss. Just as fast and easy to use as conventional tests, but its advanced chemistry produces superior detection to uncover contaminants that you may be missing.

Stability of ATP

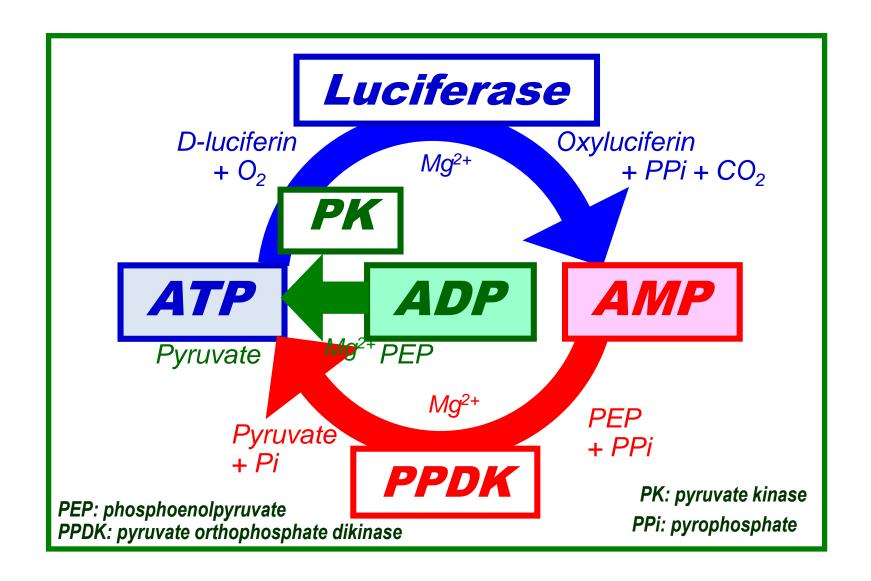


- ✓ ATP is easily decomposed into ADP and AMP
- ✓ A3 assay provides consistent results and high sensitivity

Storage condition: 80 °C (176 °F) Detection: **ATP ADP AMP** A3 assay (ATP+ADP+AMP) pH7 pH4 **pH11** Relative Light Unit (%) Time (hours) Time (hours) Time (hours)

Recycling A3 assay by Kikkoman Technology kikkoman





Players on ATP Hygiene Monitoring Test

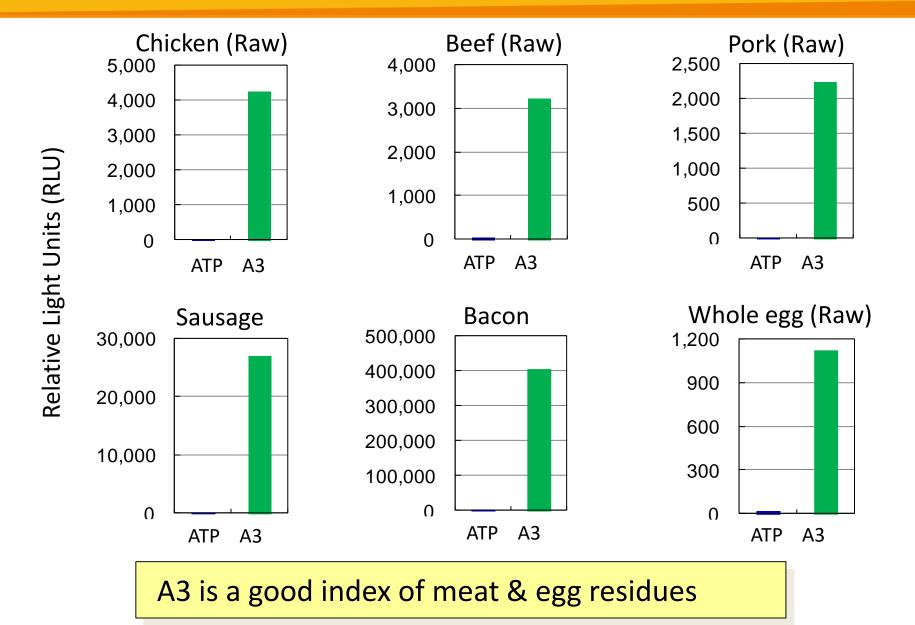


- ✓ All players except for Kikkoman detect ATP alone
- ✓ A3 is able to detect all ATP derivatives (ATP+ADP+AMP)

	Kikkoman	3M	Hygiena	Neogen	Charm	BioControl
Instruments	Limitoster PO-30 ENTER CO C	The state of the s	hygiena hygiena o o o o o o o o o o o o o o o o o o o	S-MECT Accurate	Charm Sciences MOVA LUM MOVA LUM	Test Roads 1
Devices			O-Spectrup	Access Surface		
Detection Targets	ATP +ADP +AMP	ATP	ATP	ATP	ATP	ATP 7

ATP vs A3 ~Meat and Egg~

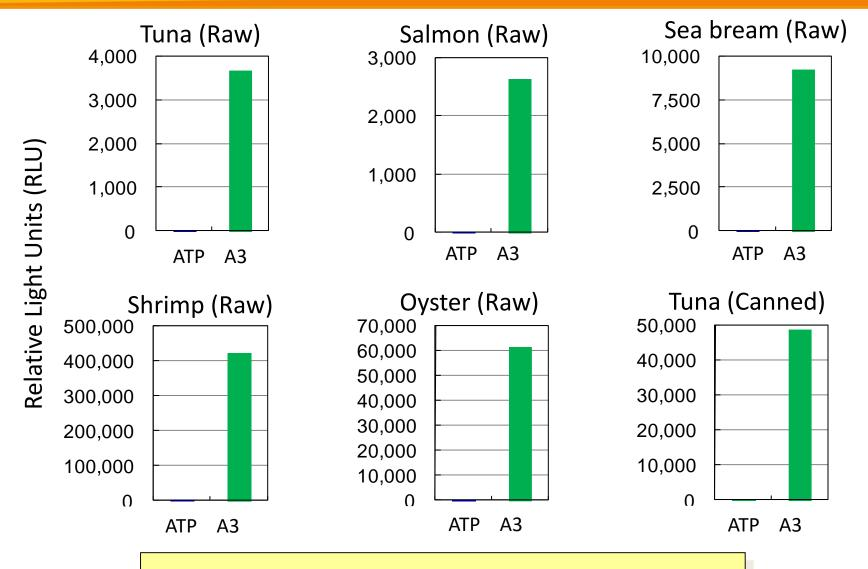




8

ATP vs A3 ~Seafood~

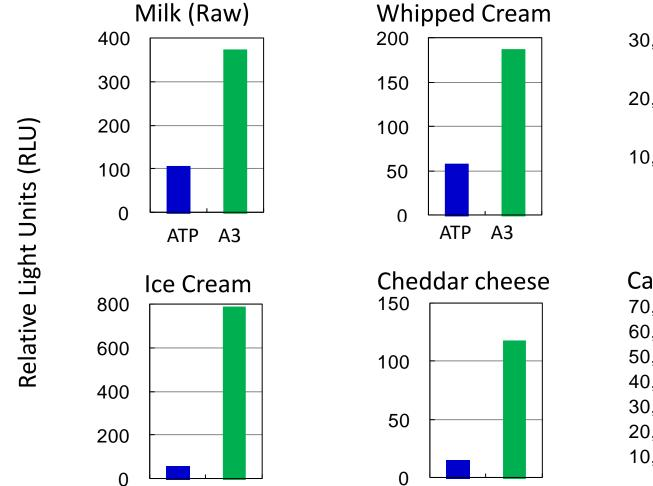




A3 is a good index of seafood residues

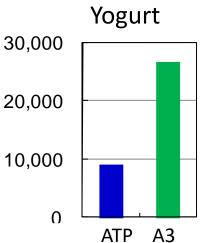
ATP vs A3 ~Dairy~

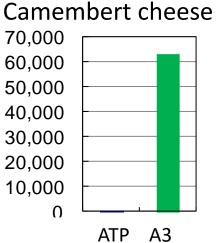




A3

ATP





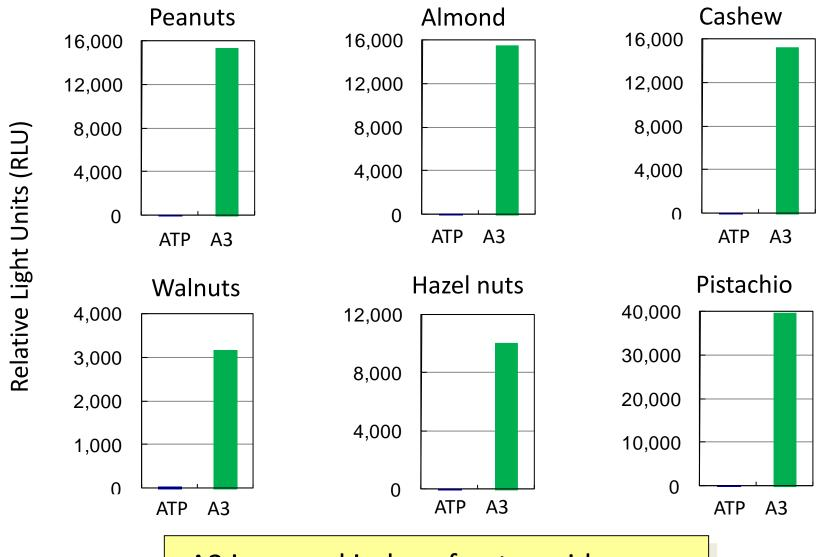
A3 is a good index of dairy residues

ATP

A3

ATP vs A3 ~Nuts~

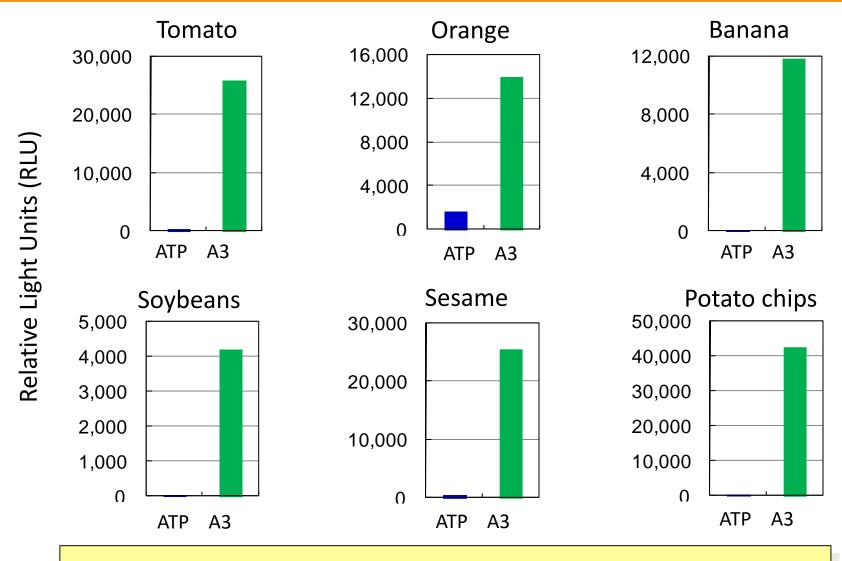




A3 is a good index of nuts residues

ATP vs A3 ~Fruits & Vegetables~

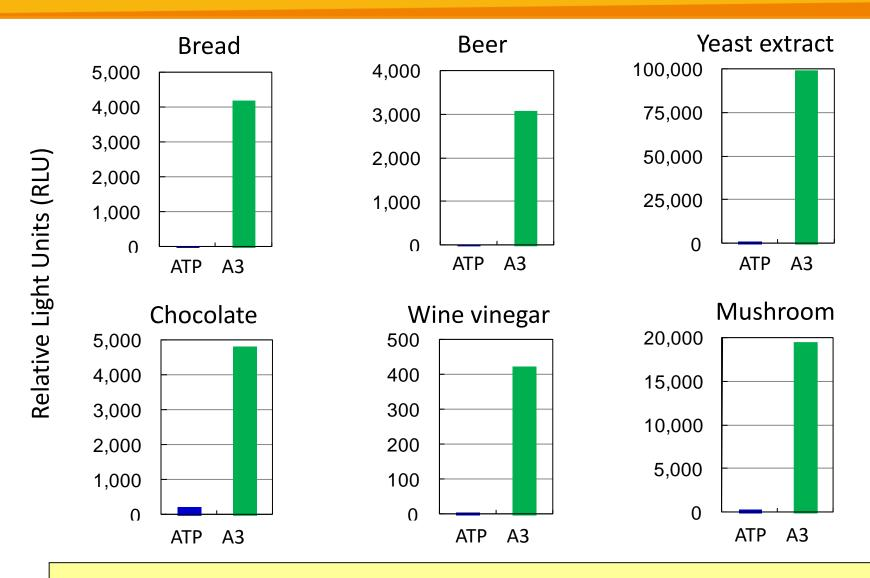




A3 is a good index of fruits & vegetables residues.

ATP vs A3 ~Fermented foods & fungi~

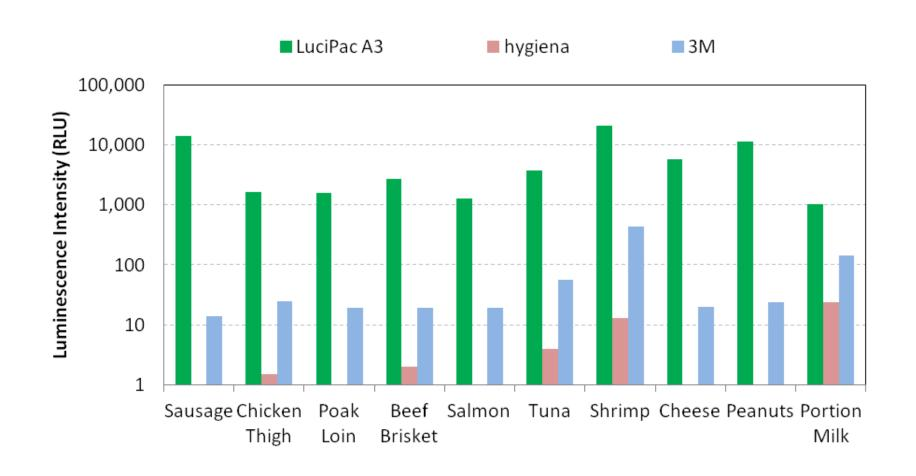




A3 is a good index of fermented foods & fungi residues.

Kikkoman A3 vs. Hygiena vs. 3M in food

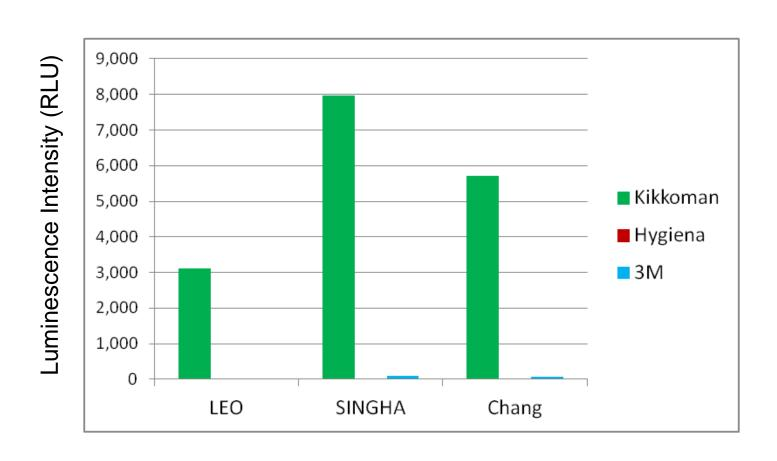




Data shows A3 has higher sensitivity on detection of food residue than either Hygiena or 3M

A3 vs. Hygiena vs. 3M in Thai Beer

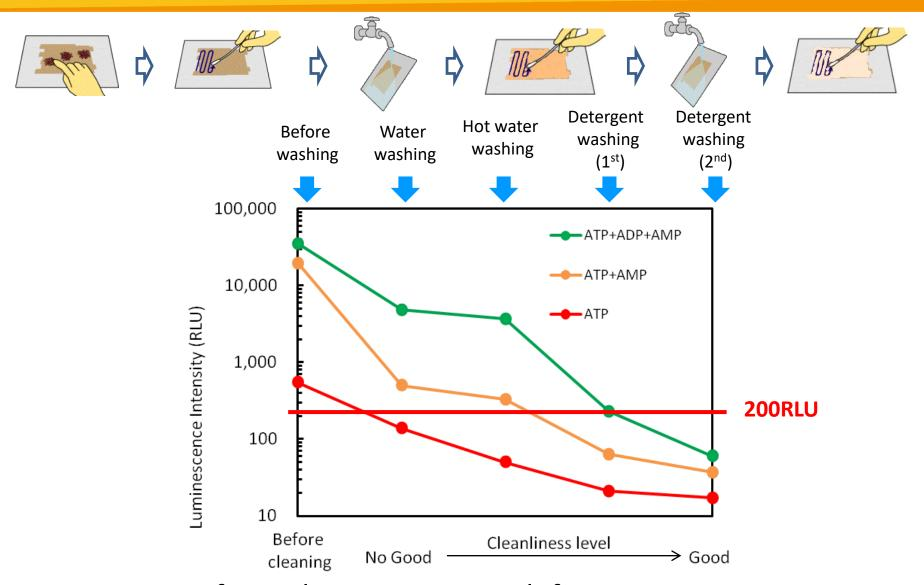




Data shows A3 has higher sensitivity to beer than either Hygiena or 3M

Sanitation verification by ATP, ADP, and AMP

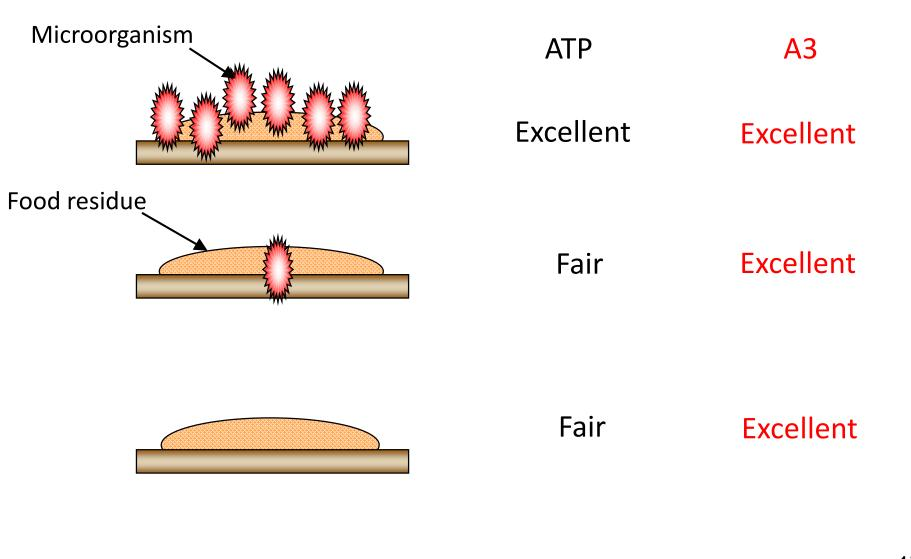




Detection of ATP alone is not enough for sanitation monitoring 16

Superiority of A3

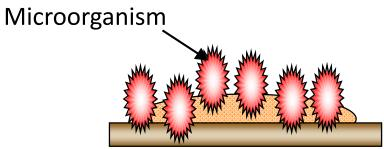


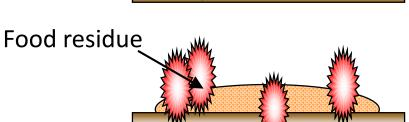


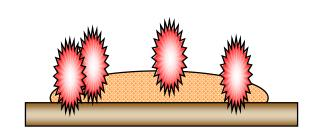
Superiority of A3



A3







ATP

Excellent Excellent

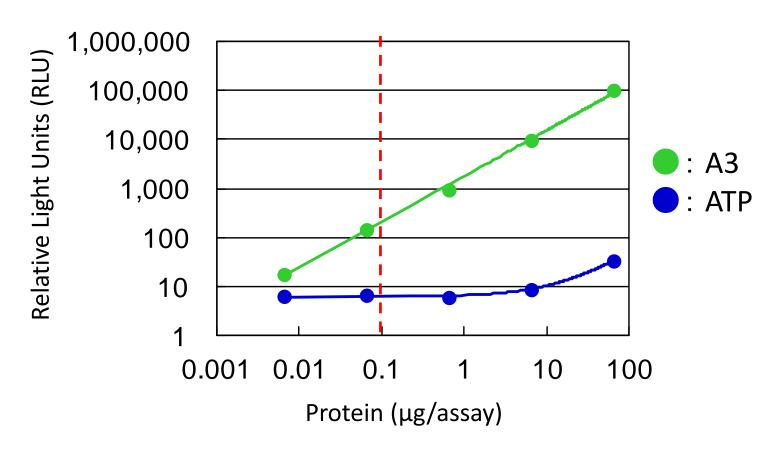
Fair Excellent

A3 can also detect breeding ground of bacteria

Fair Excellent

A3 vs Protein assay ~Peanuts~



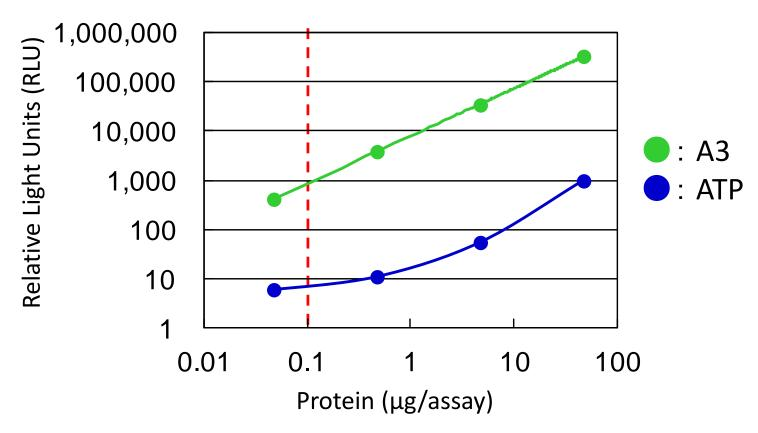


LOD of Bradford Protein assay: 0.1 μg

The sensitivity of A3 method for peanuts was equal to or better than that of protein assay.

A3 vs Protein assay ~Shrimp~





LOD of Bradford Protein assay: 0.1 μg

The sensitivity of A3 method for shrimp was better than that of protein assay.

Chemicals in samplers



✓ Unwanted chemicals are contained in many products or on swabs, which can cause trace surface contamination, but A3 uses a dry swab that contains no trace contaminants

Kikkoman	3M	Hygiena	Neogen	Charm	BioControl
None (dry swab)	Chlorhexidinedi gluconate Humectant (SDS info)	Benzethonium Chloride (SDS info)	Does not contain any hazardous substances at the concentration limits given in Regulation(EC) No.1272.2008 and OSHA HazCom Standard 29 CFR 1910.1200 (SDS info)	No show (but pre-moisten)	Biofilm breaking agent (leaflet info)

Conclusion



- ✓ ATP is easily decomposed into ADP/AMP Assays that rely on ATP alone can produce false negatives for surface cleanliness
- ✓ A3 assay (ATP+ADP+AMP) detects more providing high sensitivity and more accurate sanitation verification
- ✓ LuciPac A3 is sensitive enough for allergen monitoring programs, incl. nuts and eggs
- ✓ A3 does not leave trace chemical contamination





ルシパック™A3 Surface LuciPac™A3 Surface

Code 60361

for Lumitester PD-20/PD-30

100 tests

 20×5 bags







+: 〒1

TEI



indicated at bottom of aluminum アルミ袋下端に記載



Kikkoman Biochemifa Company 2-1-1, Nishi-Shinbashi, Minato-ku, Tokyo 105-0003, Japan

Phone: +81 3 5521 5492 Fax: +81 3 5521 5498 E-mail: biochemifa@mail.kikkoman.co.jp URL: http://biochemifa.kikkoman.co.jp/e

"LuciPac" and "Lumitester" are registered trademarks of Kikkoman C

Hygiene monitoring device

ルシパック™A3 Water

LuciPac A3 Water

Code 60365

for Lumitester PD-20/PD-30

100 tests

 20×5 bags









Do not freeze



indicated at label of aluminum bag アルミ袋ラベルに記載



mind package insert



Kikkoman Biochemifa Company

2-1-1, Nishi-Shinbashi, Minato-ku,

Tokyo 105-0003, Japan

Phone: +81 3 5521 5492 Fax: +81 3 5521 5498 E-mail: biochemifa@mail.kikkoman.co.jp

URL: http://biochemifa.kikkoman.co.jp/e

キッコーマンバイオケミファ株式会社

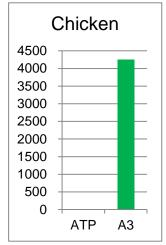
〒105-0003 東京都港区西新橋2-1-1 TEL:03-5521-5490 Fax:03-5521-5498

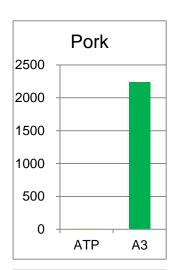


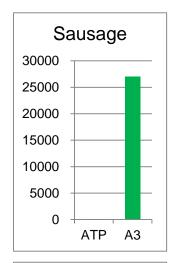
ATP and A3 detection in food products

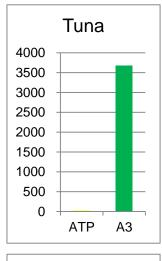


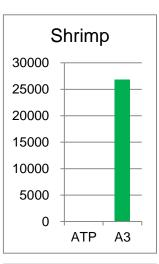
- ✓ Conventional ATP tests do not detect many food products
- ✓ High Sensitivity LuciPac A3 shows a high level of detection

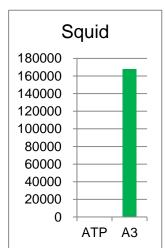




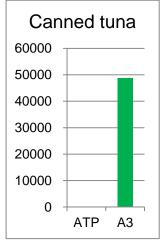


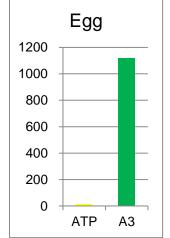


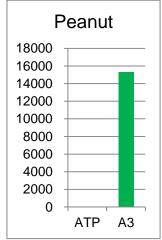


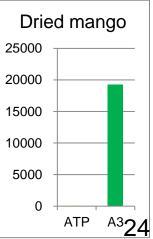


Luminescence Intensity (RLU









ATP and A3 detection in beverages



LuciPac A3 is more sensitive in beverage detection

